# **Quick Data**

## Fall 2016

# Lake Region State College

## **ENROLLMENT**

#### PROGRAM ENROLLMENT

	Fall 2013	Fall 2014	Fall 2015	Fall 2016
Liberal Arts (AA/AS)	260	247	234	244
Accounting/Business Admn	52	45	62	54
Administrative Assistant	13	11	8	4
Adult Farm Management	52	44	51	39
American Sign Language	10	9	9	13
Associate Degree Nurse	26	26	40	37
Automotive Technology	20	17	14	17
Early Childhood Education	40	33	33	29
Fitness Trainer Technician	15	17	13	19
Information Technology	16	11	11	10
Law Enforcement/POTP	54	68	64	64
Marketing	8	7	11	9
Office Management	1	-	-	-
Practical Nursing	73	77	77	101
Precision Agriculture	21	44	45	33
Simulator Maintenance	27	26	19	10
Speech Language Path Asst	13	14	10	13
Wind Energy Technician	15	10	12	17

#### **FALL HEADCOUNT ENROLLMENT**

Official census student headcount enrollment

	2013	2014	2015	2016
Full Time	486	530	535	501
Part Time	<u>1412</u>	<u>1,458</u>	<u>1,383</u>	<u>1,446</u>
Total	1898	1,988	1,918	1,947

**FULL-TIME EQUIVALENCY (FTE)** 

Fall 2013	Fall 2014	Fall 2015	Fall 2016
943.55	977.75	980.45	971.40

#### UNDUPLICATED HEADCOUNT

Fall, spring, summer; end of semester

2012-13	2013-14	2014-15	2015-16
3.261	3.145	3.157	2.996

### **DEMOGRAPHICS**

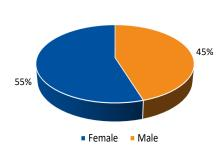
#### **RESIDENCY**

Students from in state 84% Students from out-of-state 14% International students 2%

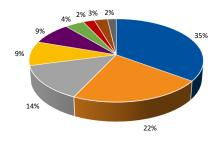
#### **TOP 3 STATES FOR RESIDENCY**

North Dakota 1,638 Minnesota 175 Wisconsin 9

#### **ENROLLMENT BY GENDER**



#### **ENROLLMENT BY AGE**



■ -18 ■ 18-19 ■ 20-21 ■ 22-24 ■ 25-29 ■ 30-34 ■ 35-39 ■ 40-49 ■ 50+

#### **ENROLLMENT BY ETHNICITY**

White	1,582
Black or African American	57
Non-resident Alien	72
Hispanic/Latino	59
Two or more races	68
American Indian or	
Alaska Native	56
Asian	12
Native Hawaiian or	
Other Pacific Islander	2
Unknown	39

## **ACADEMICS**

#### **CREDITS BY LOCATION**

	Fall 2013	Fall 2014	Fall 2015	Fall 2016
Devils Lake	38%	40%	38%	36%
Dual Credit	18%	18%	16%	18%
IVN	1%	1%	1%	2%
Online	24%	20%	22%	25%
GFAFB	16%	16%	17%	13%
Launch!	3%	3%	3%	3%
POTP & Nursing off Campus	-	3%	3%	3%

#### **DEGREES AWARDED**

July 1, 2015 through June 30, 2016 Associate 240 Diploma/Certificate 142

#### **AVERAGE ACT SCORE**

2015-2016 enrolled freshmen
Composite 19.0
Math 19.2
English 17.4
Reading 19.2

#### **TOTAL CREDITS GENERATED**

Fall 2016 14,571 Fall 2015 14,708 Fall 2014 14,666 Fall 2013 14,153

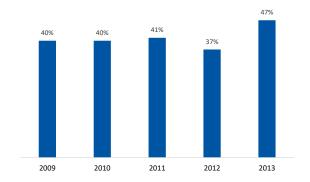
#### **PLACEMENT RATE**

 $2014\text{-}2015 \text{ graduates; all programs} \\ 94\%$ 

### **PERSISTENCE**

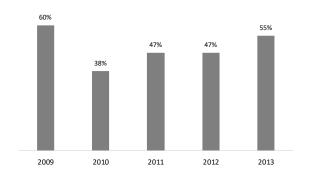
#### **GRADUATION RATE**

Full-time, first-time; graduating within three years of beginning a program



#### STUDENT ATHLETE GRADUATION RATE

Full-time, first-time receiving athletically related student aid; graduating within three years of beginning a program



#### **RETENTION RATE**

Full-time, first-time; fall to fall retention

